





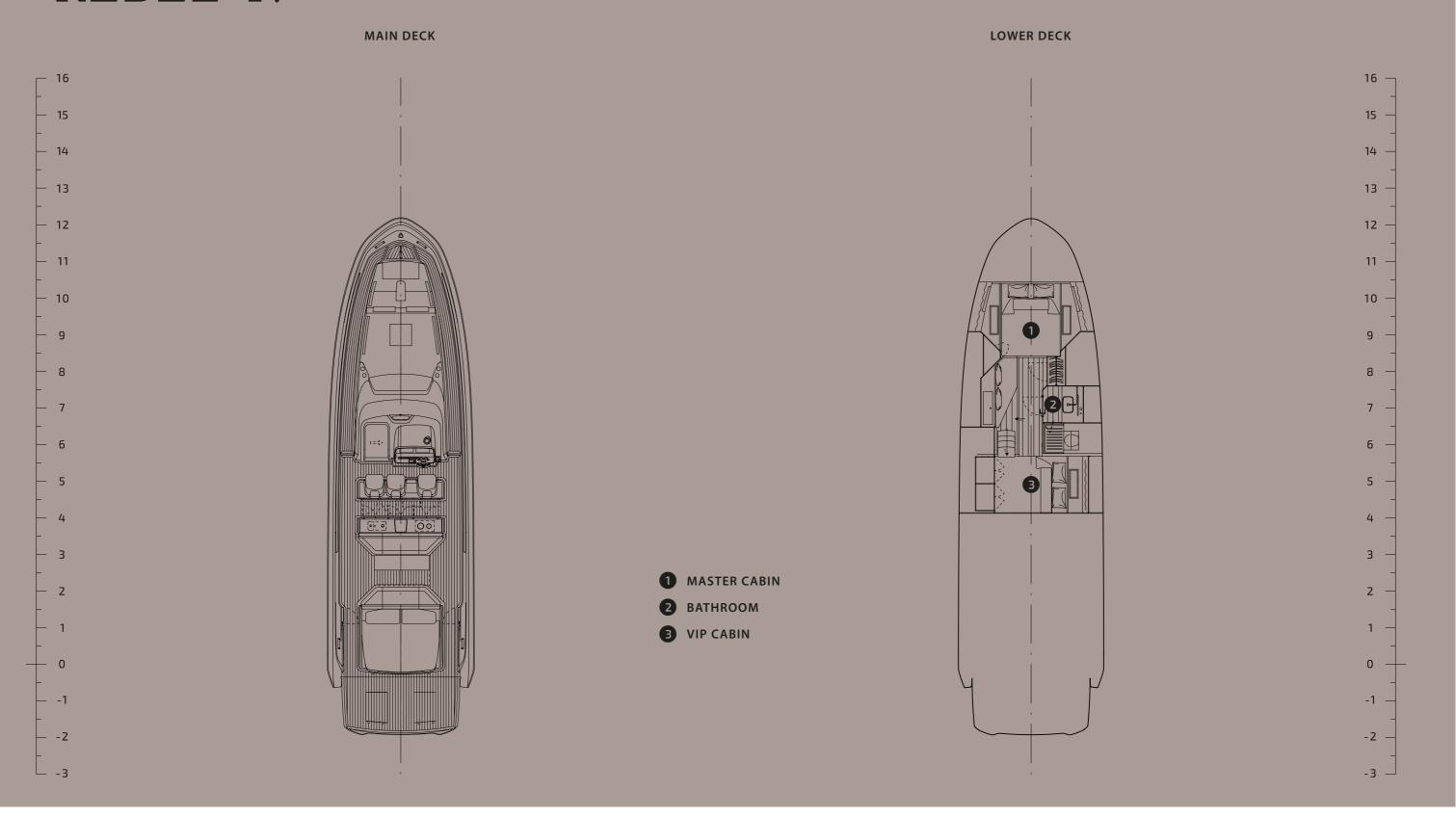








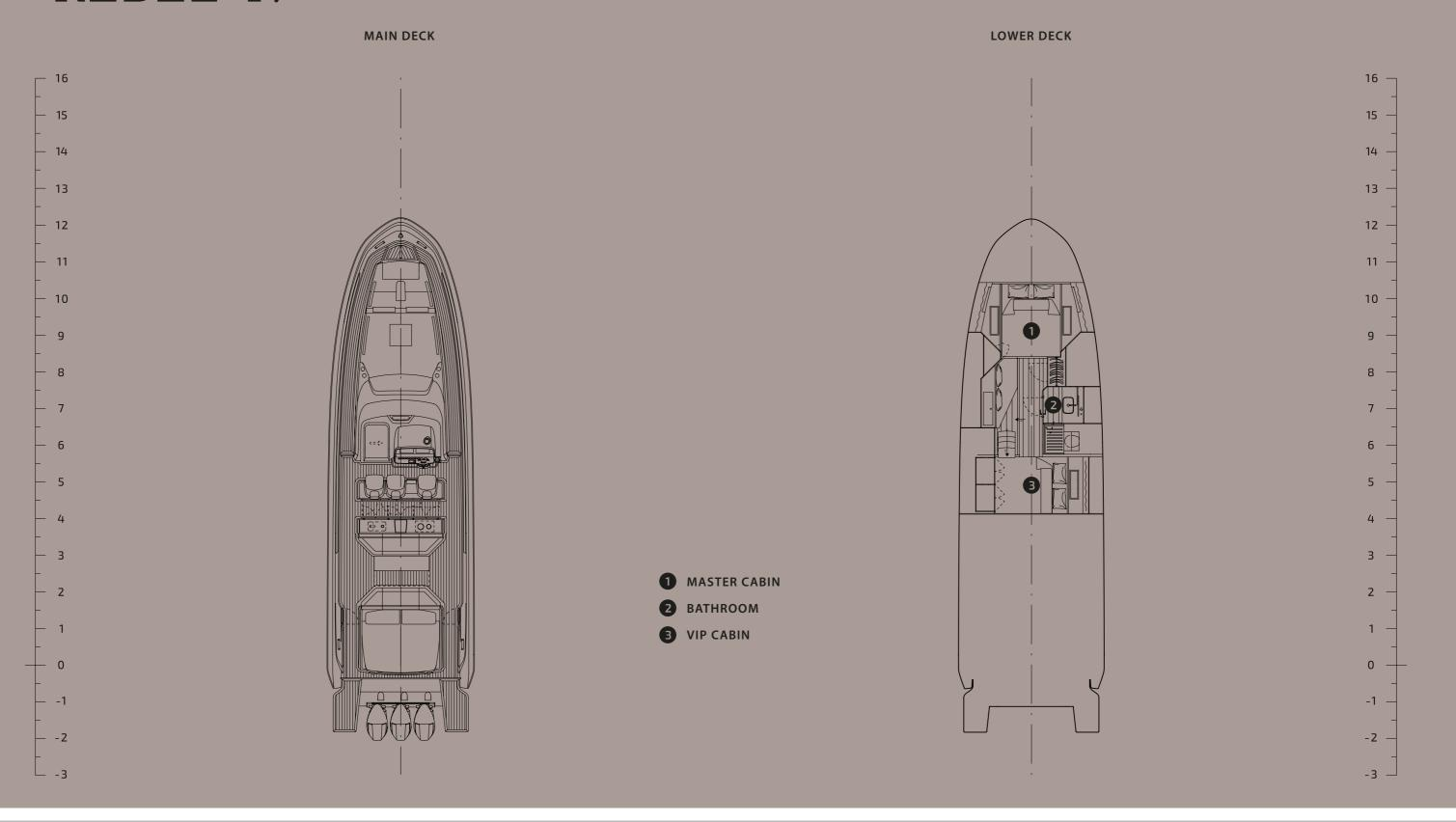
REBEL 47







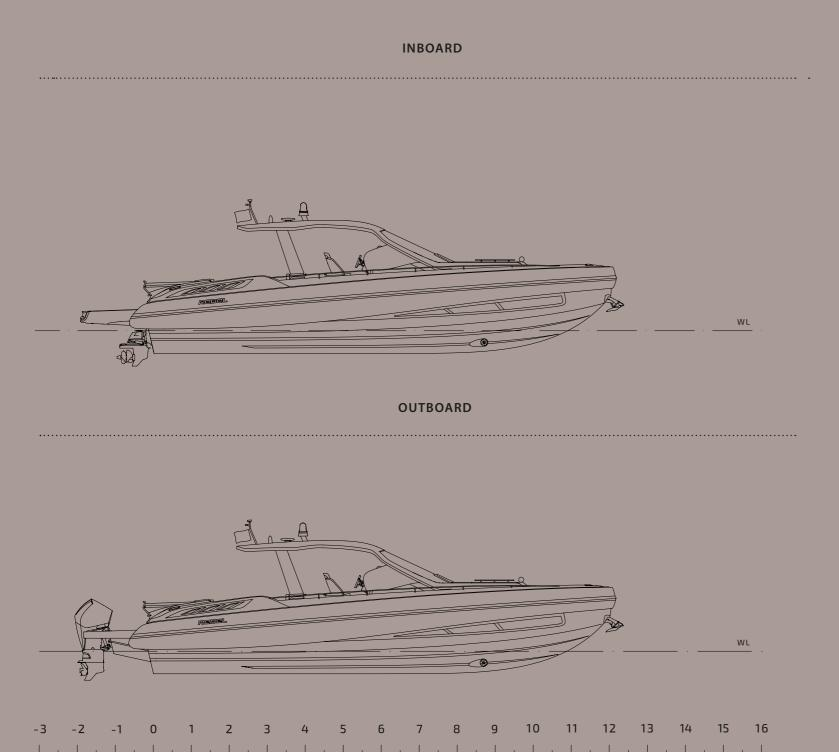
REBEL 47







REBEL 47



TECHNICAL CHARACTERISTICS	INBOARD	OUTBOARD
Overall length	14.06 m	14,50 m
EC certifying length	13,07 m	13,07 m
Max Beam	4,03 m	4,03 m
Draft to the prop	0,70 m	0,70 m
Tubes (foam filled antishock)	D share	D share
Hull type	V Hull	V Hull
Dead rise	19.2°	19.2°
Dry weight with standard engines	12.0 t	11.5 t
Fuel tank capacity	2x750 L	1x2500 L
Water tank capacity	220 L	220 L
Waste tank capacity	52 L	52 L
Homologation category	CE-B	CE-B
Person capacity	18	18
Sleeping accommodation	4	4
Maximum installable power	648 kW	1324 kW
Suggested engine	2xVolvo D6 440 hp	4xYamaha 425 hp XTO
Transmission	Stern Drive	Outboards
Max speed	38 kn	50 kn
Cruise speed	26/30 kn	28/32 kn
Consumption (speed)	100 L/h (26 Kn)	150 L/h (28 Kn)
Range at cruise speed	390 NM	280 NM
Project	Sacs Tecnorib	
Design	Christian Grande Design Wo	orks

Rebel is about luxury and strength. Why choose when you can have it all? Forget the rules and sail on this cruiser. It's in the encounter of opposite worlds that magic begins.









