





THE ULTIMATE FUN

Attracting attention out on the water, he SPX[®] 190 Outboard boasts a headturning design plus impressive power, enhanced technologies and an abundance of inviting standard amenities. The vessel provides exceptional access to aquatic entertainment with a spacious cockpit, an intuitive helm equipped for simplified captaining and features like a large infloor storage compartment that makes accessing gear easy. Promising endless excitement, the SPX 190 Outboard delivers the ultimate in fun.





PETREL GLOBAL SHIPS
& BOATS TRADING LLCOffice 621, 6th Floor Block A, Business Village.
Port-Saeed Deira, Dubai UAE
www.petrel-global.com., tel.: +971 52 821 6411







STANDARD PROPULSION Mercury® 115 Pro XS® Outboard (115 hp / 86 kW) – black



CRUISING SPEED 23-25 mph / 37-40 kph



WIDE OPEN THROTTLE (WOT) 39-43 mph / 63-69 kph



FUEL CAPACITY 29 gal / 110 L



RANGE 95 mi / 153 km (cruising speed) 70 mi / 113 km (WOT)



LENGTH OVERALL 21'10'' / 6.65 m with outboard

BEAM 8'4'' / 2.54 m



BRIDGE CLEARANCE 4'5'' / 1.35 m without tower 7'4'' / 2.24 m with tower (optional)

DRAFT 32" / 81 cm (outboard down) 16" / 41 cm (outboard up)



DRYWEIGHT 3,285 lb / 1,490 kg

R	

WATER READY WEIGHT 3,540 lb / 1,606 kg (fully optioned)

DEADRISE 19°



1) Speed determined by GPS. Fuel consumption based on total usage by engines. MPG computed from MPH and GPH. Range based on 90% of total fuel capacity.

2) The performance data shown is valid only for the specific boat tested and the conditions that existed when the test was performed. Many factors may affect performance, including but not limited to, installation of certain options; vessel loading and trim; weather and sea conditions; and engine, propeller, and hull bottom conditions. Sea Ray makes no performance guarantees.



PETREL GLOBAL SHIPS
& BOATS TRADING LLCOffice 621, 6th Floor Block A, Business Village.
Port-Saeed Deira, Dubai UAE
www.petrel-global.com., tel.: +971 52 821 6411



CAPACITY 10 people / 1,477 lb / 670 kg Maximum: 2,239 lb / 1,016 kg

AT A GLANCE



VERSATILE BOW

The bow offers U-shaped seating with room to kick back. Choose the Comfort Bundle to convert the space into a sunpad with a bow filler cushion and block-off backrest.

B PORT COMPANION SEAT

The port companion seat features a convertible backrest that transforms it from a forward-facing seat to an aft-facing lounger.

C COCKPIT SEATING

Delivering maximum comfort, the cockpit showcases luxurious seating with a quilted upholstery pattern and L-shaped bench seating optimized for space.

D ELEVATED WINDSHIELD DESIGN

The cockpit has been enhanced with sophisticated yet practical details, such as a curved windshield designed for improved visibility.

E

OPTIMIZED STORAGE

Integrated storage optimized for space has been incorporated throughout the boat.

A

3

D

C

E

B



AT A GLANCE



CONFIDENT CONTROL

Presenting simplified captaining, the helm is equipped with a Digital Dash, including a 7" Simrad® NSX® touchscreen display and Mercury® SmartCraft[®] Connect for intuitive engine monitoring.



OUTBOARD POWER

The boat is propelled by a standard Mercury[®] 115 Pro XS[®] engine, or upgrade to a Mercury® 150 FourStroke engine for even more power.

B FUSION® AUDIO

Set the mood for a wonderful day out on the waves with premium sound from the Fusion® stereo, or select the Entertainment Bundle for a Fusion® Premier audio system.

C PLUSH SUNPAD

The transom sunpad offers an inviting place to relax whether lounging in the sun or taking in the sights along the water.
















ENTERTAINMENT


Elevate your experience on the water with the next level in marine audio entertainment from Fusion® and blue LED accent lighting.


Blue LED lighting package



Fusion® Premier Audio system with Apollo SRX400 stereo








Signature Series transom speaker

Signature Series subwoofer

Signature Series bow speaker

CAPTAINS PACKAGE

Add a touch of luxury to your Sea Ray with a filler cushion and block-off backrest that convert the bow into an expansive sunpad.



 \frown

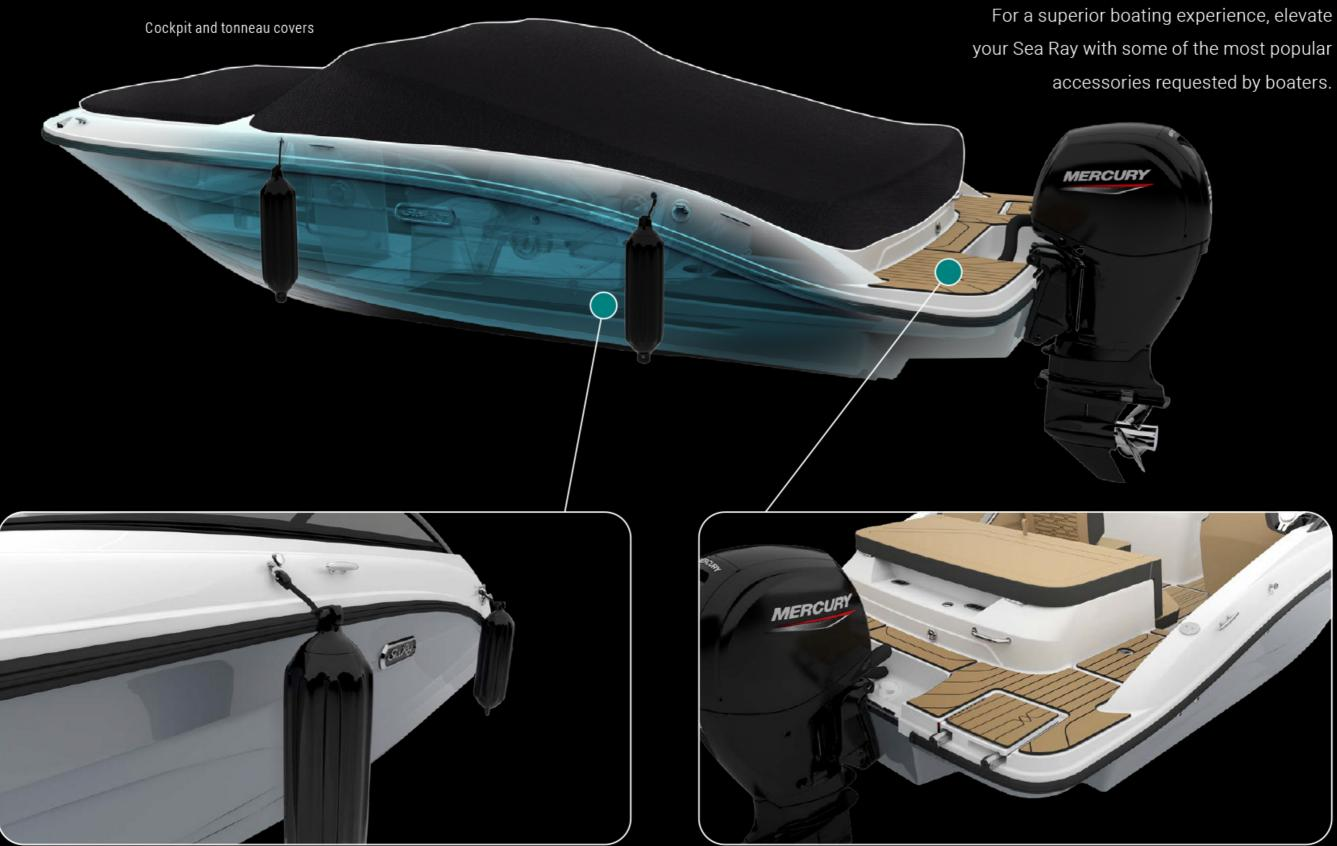


Bow filler cushion

Bow filler cushion and block-off backrest



CAPTAIN'S PACKAGE



Quick connect fender clips

SeaDek[®] swim platform flooring

LAYOUT









STANDARD FEATURES

BOW&COCKPIT STORAGE • Cup holders, stainless steel (8) Anchor storage • Floor liner, fiberglass • Glove box, lockable (port console door) • Lighting, LED (courtesy) • Storage (transom walkway floor) • Outlet, 12V accessory (helm) Transom storage for gear with gas-assisted • Outlets, USB-A & USB-C dual port (2) fiberglass lid (under sunpad) • Vinyl, marine grade with mildew & UV protection TECHNICAL DOORS ELECTRICAL • Bow walkthrough with hinged windshield door • Battery switch, single • Hatch for bilge access, gas-assisted • Fuse block S E AT ING FUSION®AUDIOSYSTEM • Bow seating, U-shaped with removable cushions • AM/FM stereo (helm) Cockpit social area Bluetooth[™] • Aft L-shaped bench seating • Digital Signal Processing (DSP) • helm bucketseat with swivel, slider and flip-up bolster • Wi-Fi audio streaming with Apple AirPlay® 2 • Port companion seat with convertible backrest • XS Series speakers (6.5") – 2 pairs •HELM Sunpad STORAGE • Alarm, engine (oil & water) Digital Dash (7") • Bow storage (under seating) Cockpit storage (under seating) Chartplotter with preloaded charts Integratet cooler ot storage, fiberglass with drain (under cockpit (North America only) Mercury Marine® SmartCraft® Connect seating) • Side panel tubs (cockpit) Simrad® NSX® 7" touchscreen display • Storage, gas-assisted (cocpit flor) • Transducer with depth, water temperature & HULL&DECK fishfinger • Cleats, stainless steel through-bolted (6") - 6 Mercury Marine® throttle & shift • Deck fill plate, stainless steel Steering, hydraulic with tilt wheel • Drain plug, brass-threaded (garboard) Switch panel with illuminated weatherproof • Entry access (port & starboard) chrome switches • Eyes, stainless steel (bow & stern) Tilt & trim, power • Handrails, stainless steel (bow & cockpit) MECHANICAL • Horn, built-in •BILGE • Light, removable (stern) • Bilge pump, 1100 GPH 12V automatic (aft) • Bilge storage (aft) • Lights, navigation (stainless steel) • Rub rail, PVC with stainless steel insert Vents, integral • Stringer system, fiberglass stainless steel •FUELSYSTEM • Swim platform, integral with deck-mounted • Evaporative emissions fuel system stainless steel four-step swim ladder & • Fuel lines, USCG compliant grab handle Fuel tank with anti-siphon valve • Tru-hull fittings, & electric sending unit • Windshield, tempered tinted curved glass •U N D E RWAT E R G E A R

PROPULSION

 Mercury® 150 FourStroke Outboard (150 hp / 112 kW) – black • Active Trim speed-based automatic engine trim system with integrated GPS BOW&COCKPIT • Flooring, infinity LuxuryWoven Vinyl[™] (snap-in) • Flooring, SeaDek® (glue-down) • Transom door, fiberglass

- HULL&DECK
- Ski tow pylon, removable
- TOPS&CANVAS • Mooring cover – black
- Bimini top
- TECHNICAL Transom Shower
- Digital Dash NSX 3012 UltraWide
- Ski Tow Pylon
- MECHANICAL BIIGF
- Storage caddy
- Storage insert, fiberglass Packages
- CAPTAIN'SPACKAGE Round Cockpit Table, Teak
- Bimini Top w/Boot, Stainless
- Fender Clips
- Canvas, Cockpit and Tonneau cover
- ENTERTAINMENTBUNDLE

- Bluetooth[™]
- Digital Signal Processing (DSP)
- Signature Series subwoofer (10")
- LIGHTING
- Lighting package, LED blue



PETREL GLOBAL SHIPS
& BOATS TRADING LLCOffice 621, 6th Floor Block A, Business Village.
Port-Saeed Deira, Dubai UAE
www.petrel-global.com., tel.: +971 52 821 6411

Propeller, aluminum

OPTIONS & ACCESSORIES

Watersports tower, manual with integrated

• Bow Filler Cushion with forward Walk

FUSION®PREMIERAUDIOSYSTEMUPGRADE Apollo[™] SRX400 AM/FM stereo (helm) • Apollo[™] Series amplifier, 5 chanel (1600W)

• Signature Series speakers (6.5") – 2 pairs • Wi-Fi audio streaming with Apple AirPlay® 2







AT SEA RAY, WE BELIEVE THAT RICHER MOMENTS ON THE WATER LEAD TO A RICHER LIFE. THAT'S WHY EVERYTHING WE DO IS DESIGNED TO MAKE EACH MOMENT EXCEPTIONAL.