




THE ULTIMATE IN FUN

Attracting attention out on the water, the SPX* 190 boasts a headturning design plus impressive power, enhanced technologies and an abundance of inviting standard amenities. The vessel provides exceptional access to aquatic entertainment with a spacious cockpit, an intuitive helm equipped for simplified captaining and features like a large in-floor storage compartment that makes accessing gear easy. Promising endless excitement, the SPX 190 delivers the ultimate in fun.











MerCruiser® 4.5L MPI ECT Alpha One® (250 hp / 186 kW)



RANGE 90 mi / 145 km (cruising speed) 65 mi / 105 km (WOT)



DRAFT 36" / 91 cm (sterndrive down) 18"/ 46 cm (sterndrive up)





CRUISING SPEED 30-31 mph / 48-50 kph



LENGTH OVERALL 19'7'' / 5.97 m



DRY WEIGHT 3,527 lb / 1,600 kg





BEAM 8'4" / 2.54 m



WATER READY WEIGHT 3,782 lb / 1,715 kg (fully optioned)



FUEL CAPACITY 29 gal / 110 L



BRIDGE CLEARANCE 4'4" / 1.32 m without tower 7'3" / 2.21 m with tower (optional)



DEADRISE 19°



AT A GLANCE

A VERSATILE BOW

The bow offers U-shaped seating with room to kick back. Choose the Comfort Bundle to convert the space into a sunpad with a bow filler cushion and block-off backrest.

- B PORT COMPANION SEAT
 The port companion seat features a
 convertible backrest that transforms
 it from a forward-facing seat to an
 aft-facing lounger.
- COCKPIT SEATING

 Delivering maximum comfort, the cockpit showcases luxurious seating with a quilted upholstery pattern and L-shaped bench seating optimized for space.

- D ELEVATED WINDSHIELD DESIGN
 The cockpit has been enhanced with
 sophisticated yet practical details,
 such as a curved windshield designed
 for improved visibility.
- E OPTIMIZED STORAGE



AT A GLANCE

CONFIDENT CONTROL

Presenting simplified captaining, the helm is equipped with a Digital Dash, including a 7" Simrad® NSX® touchscreen display and Mercury® SmartCraft® Connect for intuitive engine monitoring.



FUSION® AUDIO

Set the mood for a wonderful day out on the waves with premium sound from the Fusion® stereo, or select the Entertainment Bundle for a Fusion® Premier audio system.



C PLUSH SUNPAD

The transom sunpad offers an inviting place to relax whether lounging in the sun or taking in the sights along the water.




D SWIM PLATFORM

The water is easily accessible from the swim platform with an optional manual submersible step.



STERNDRIVE POWER









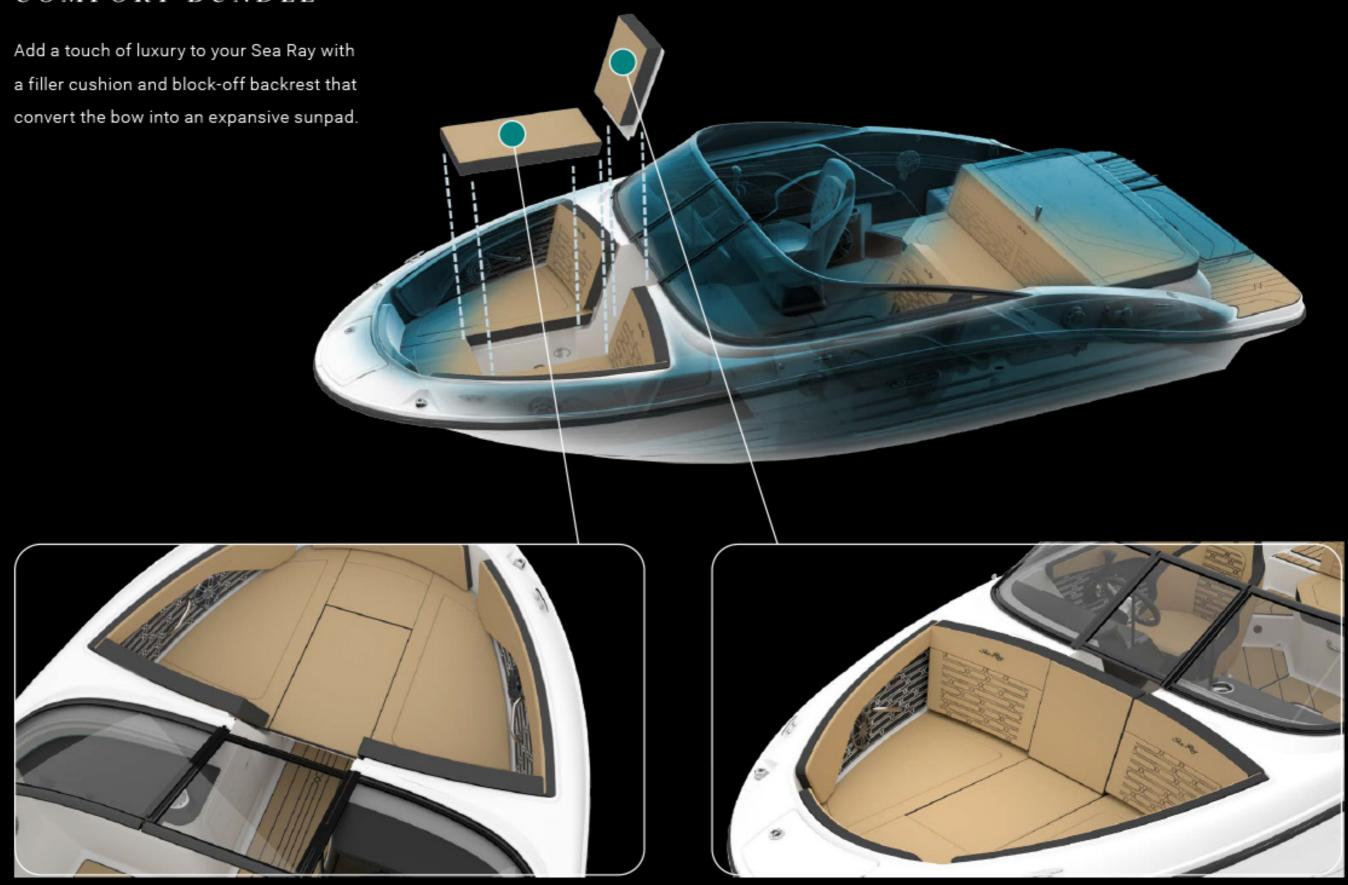








COMFORT BUNDLE



Bow filler cushion

Bow filler cushion and block-off backrest


ENTERTAINMENT BUNDLE


Elevate your experience on the water with the next level in marine audio entertainment from Fusion® and blue LED accent lighting.




Blue LED lighting package

Fusion® Premier Audio system with Apollo® SRX400 stereo







Signature Series transom speaker

Signature Series subwoofer

Signature Series bow speaker

ESSENTIALS BUNDLE

For a superior boating experience, elevate your Sea Ray with some of the most popular accessories requested by boaters.



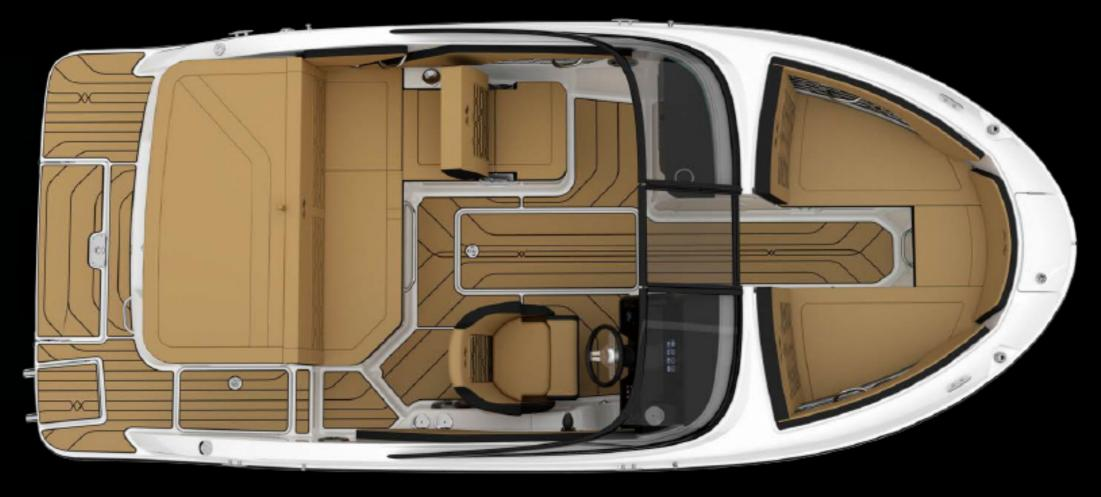
Cockpit and tonneau covers



Quick connect fender clips

SeaDek® swim platform flooring

LAYOUT



DECK / COCKPIT

SeaRoyA





STANDARD FEATURES

BOW & COCKPIT

- Cup holders, stainless steel (8)
- Floor liner, fiberglass
- Lighting, LED (courtesy)
- Outlet, 12V accessory (helm)
- Outlets, USB-A & USB-C dual port (3)
- Vinyl, marine grade with mildew & UV protection

DOORS

· Hatch for bilge access, gas-assisted

SEATING

- Aft L-shaped bench seating with storage below
- Bow seating, U-shaped with removable cushions & storage below
- Cockpit social area with opposing seating & storage
- Helm bucket seat with swivel, slider & flip-up bolster
- Port companion seat with convertible backrest
- Sunpad

STORAGE

- Bow storage (under seating)
- Integrated cooler or dry storage, fiberglass with rain (under cockpit seating)
- Side panel tubs (cockpit)
- Storage, gas-assisted (cockpit floor)

HULL & DECK

- Cleats, stainless steel through-bolted (6") 6
- Deck fill plate, stainless steel
- Drain plug, brass-threaded (garboard)
- Eyes, stainless steel (bow & stern)
- Handrails, stainless steel (bow & cockpit)
- Horn, built-in
- Light, removable (stern)
- Lights, navigation (stainless steel)
- Rub rail, PVC with stainless steel insert
- Ski tow eye, stainless steel (transom)
- Stringer system, fiberglass

- Swim platform, integral with concealed stainless teel four-step swim ladder & grab handle
- Thru-hull fittings, stainless steel
- Windshield, tempered tinted curved glass with walkthrough door

STORAGE

- Anchor storage
- Glove box, lockable (port console door)
- Storage (transom walkway floor)
- Transom storage for gear with gas-assisted fiberglass lid (under sunpad)

TECHNICAL

ELECTRICAL

- Battery switch, single
- Fuse block

FUSION® AUDIO SYSTEM

- AM/FM stereo (helm)
- Bluetooth™
- Digital Signal Processing (DSP)
- Wi-Fi audio streaming with Apple AirPlay® 2
- XS Series speakers (6.5") 2 pairs

HELM

- Alarm, engine (oil & water)
- Digital Dash (7")
- Chartplotter with preloaded charts (North America only)
- Mercury Marine® SmartCraft® Connect
- Simrad® NSX® 7" touchscreen display
- Transducer with depth, water temperature & fishfinder
- Mercury Marine® throttle & shift
- Steering, power-assisted with tilt wheel
- Switch panel with illuminated weatherproof chrome switches
- Tilt & trim, power

MECHANICAL

BILGE

- Bilge pump, 1100 GPH 12V automatic (aft)
- Blower, 12V
- Insulated & gel-coated enclosure
- Oil filter, remote
- Vents, integral with water management system

FUELSYSTEM

- Evaporative emissions fuel system
- Fuel lines, USCG compliant
- Fuel tank with anti-siphon valve & electric sending unit

UNDERWATER GEAR

• Propeller, aluminum

OPTIONS & ACCESSORIES

PROPULSION

MerCruiser® 4.5L MPI ECT Alpha One® (250 hp / 186 kW)

Hull Side Color - Sea Ray Blue

Hull Bottom - White

Captain's Package

(Captain's Package Includes: Bimini Top with Boot; Bow Filler

Cushion w/Forward Walk-thru Backrest Cushion; Canvas,

Cockpit & Tonneau Cover; Fender Clips (6) Quick Connect;

Teak, Round Cockpit Table)

Cockpit Vinyl Color – Dune

Cockpit Seadek

Seadek C Swim Platform

Premier Audio Upgrade (Includes: 2 Pair of Fusion 6.5"

Signature Series Speakers, 10" Signature Series Subwoofer &

Apollo 4 channel 1200W Amp)

Blue Led Lighting Package

Shipping Cradle





