



TECHNICAL DATA

ENGINE

Twin Mercury V8 6.2L (350x2 HP) B3 FWC DTS (STERNDRIVE)

Twin Mercury V8 8.2L (380x2 HP) B3 FWC DTS (STERNDRIVE)

Twin Mercury V8 8.2L (430x2 HP) B3 FWC DTS (STERNDRIVE)

Twin Volvo V8 5.3L (350x2 HP) DP EVC FWC (STERNDRIVE)

Twin Volvo V8 6.2L (380x2 HP) DP FWC EVC (STERNDRIVE)

Twin Volvo V8 6.2L (430x2 HP) DP FWC EVC (STERNDRIVE)

Twin Mercury Verado - (300 PSHPx2) 4 Stroke - DTS (OUTBOARD)

Twin Mercury Verado - (350 PSHPx2) 4 Stroke - DTS (OUTBOARD)

Twin Mercury Verado (400 PSHPx2) 4 Stroke - DTS (OUTBOARD)

ENGINE OPTIONS

Active Trim (STERNDRIVE)

High Altitude (STERNDRIVE)

Selectable Exhaust (STERNDRIVE)

Seacore (STERNDRIVE)

Coastal Series (STERNDRIVE)

Active Trim (OUTBOARD)

Engine Freshwater Flush Kit (OUTBOARD)

Custom Painted Engine Accent Panels (Twin 300 Only) (OUTBOARD)

Custom Color Painted Outboards (OUTBOARD)

Ivory Cream Painted Outboards (OUTBOARD)

Axius Joystick (STERNDRIVE)

Joystick (STERNDRIVE)

Joystick Piloting (OUTBOARD)

TECHNICAL DATA

Length 9,44 m


Weight 5126 kg

Water tank 132,4 l.

Fuel capacity 537 l.

Beam 3,05 m Max power 860

People on board 14 people

































































STANDARD FEATURES

Mercury - Push Button Start

Teak Caulk Color – black

3 Yr - Chris-Craft protection plan

5 Yr - transferable hull/structural warranty

Bow Scuff Plate - SS

Certifications and Standards - NMMA, ABYC, USCG

Color Selections - boot stripe - multiple color selections

Color Selections - base gel, Ivory Cream

Deck Fill Plates - SS

Deck - diamond pattern non-skid, fiberglass

Flag/Pennant - embroidered Chris-Craft and US Flag kit w/SS

magnetic pole and base

Gunnel Trim Rubrail - molded PVC w/SS insert

Hardware - bow and stern eyes, SS

Hardware - bow light cover, SS Hardware - chrome plated SS fasteners

Hardware - cleats, SS mooring

Hardware - high end fit n finish w/316L SS and Chris-Craft logo

Hardware - thru-hull fittings, SS

Hull - Chris-Craft trademark Tumblehome design

Hull - deep V bottom w/flared bow

Hull - deck joint - mechanically, chemically bonded

Ladder, swim platform - 3 step, SS, hidden

Lighting - navigation lights, SS and international compliance

Logo - SS, Chris-Craft branded

Self Bailing Cockpit

Ski Tow - Stainless Steel

Swim Platform – integral

Swim Platform Grabhandle - SS Beverage Holders - Stainless Steel

Bolsters - padded gunwhale mounted

Drains – SS

Refrigerator (drawer style below seat)

Grabrails - SS

Helm - binnacle mount controls

Helm - cZone digital control and monitoring network

Helm - dash, gauge and switch panels w/silver perforated panels

Helm - dash light dimmer

Helm - electronics pkg, Garmin 12" multifunction display w/

chart plotter, DF, engine data and stereo integration

Helm - ignition safety switch(es)

Helm - model designator, SS

Helm - steering wheel, mahogany

Helm - steering wheel, crafted SS (description)

Helm - steering, tilt w/power assist

Helm - stereo remote, MP3/USB inputs w/Fusion Bluetooth

enabled

Lighting - LED courtesy

Outlets/Input - 120v outlet GFCI Outlets/Input - 12v accessory outlet(s)

Outlets/Input - USB auxiliary input

Speakers - JL Audio Sound System (*includes transom speak-

Stereo System - Fusion, AM/FM/Bluetooth/USB w/amp and subwoofer

Vinyl - heavy duty, stain/UV resistant

Vinyl - multiple design/color selections Windscreen - curved tempered glass

Windscreen - Stainless Steel Frame

Fiberglass lined floor w/headliner

Lighting - skylight Stowage - vanity

Battery Charger w/ galvanic isolator

Battery Switch w/breakers

Battery Tray(s)

Bilge Pump - highwater w/autofloat Switch

Bilge Pump - w/autofloat System

Electric Wiring - color coded and numbered w/Duetch con-

nectors

Electric Wiring - tinned copper Electrical Bonding System

Electrical Distribution Panel - 120(240) VAC/12 VDC

Fuel System - EPA compliant

Water Heater

Twin Mercury 6.2L V8 300x2HP - B3 DTS

Synthetic Teak - Esthec cockpit steps Synthetic Teak - Esthec covering boards

Synthetic Teak - Esthec foredeck and anchor locker

Synthetic Teak - Esthec footpad / footrests Teak - table(* forward and aft mounts)

Teak - table Port Aft Cockpit, fold out

Air Intakes - SS

Anchor - bow locker, fiberglass - w/SS gas shock

Anchor - bow locker, *w/teak or Esthec (*Chris-Craft logo inlay)

Hull - stringer system and liner, 1 piece fiberglass foam filled

for floatation and noise reduction

Ports - 30 amp shore power inlet(s) w/ galvanic isolator

Trim Tabs - Lenco w/indicators

Door - wind, hinged, folds to deck in bow area

Door - cockpit side entry (Dive Door with ladder)

Helm - depth finder - LCD

Helm - digital gauge package, Chris Craft branded

Helm - engine controls, Electronic Control - EVC/DTS/DEC

Helm Flush Mounted Electronics

Seating - aft L-shaped w/sunpad convertible lounger

Seating - helm, double driver's side w/flip-up bolster - electric

Seating - helm, double passenger's side w/flip-up bolster - electric

Seating - sunpad, large aft w/ transom walk though and Chaise

Lounge

Shower - bow Shower - transom

Sink - Stainless Steel with faucet

Stowage - aft cockpit, underseat

Stowage - aft deck compartments

Stowage - bow, port and starboard recessed

Stowage - coaming w/beverage holders

Stowage - fender, hidden Stowage - infloor ski/rod

Stowage - Cooler, soft side with storage

Stowage - port and starboard underseat

Table - bow, fiberglass, Power High low

Cabinetry - wood veneer, hand crafted

CO Detector(s)

Cushions - custom fitted upholstered

Electric Outlet - GFIC

Flooring - wood floor w/multiple type selections

Interior Wood Package - Walnut, Whitewashed Oak or Silver

Oak

Lighting - indirect

Lighting - LED overhead

Lighting - skylight and side window with privacy covers

Lighting - Vimar switches w/chrome frame

Door - lockable entry

Lighting - LED overhead

Corian solid surface counter tops

Mirror

Sink - Basin

Toilet - Tecma porcelain w/dockside pumpout

Toilet Brush



STANDARD FEATURES

Toilet Paper Holder - waterproof

Toothbrush Holder

Towel Holder

Bilge System - electric w/blowers

Engine Hatch - emergency lift w/jumper posts

Engine Hatch - w/SS hinges, electric rams

Fire Extinguish System - automatic w/manual override

Fuel System - aluminum tanks w/anti-siphon valves and electric sending units

Galvanic Isolator

Pump - freshwater, pressurized

Water / Holding Tank Level Monitor - electric

OPTIONAL FEATURES

Standard Edition (STERNDRIVE)

Standard Edition (OUTBOARD)

Heritage Trim Edition (STERNDRIVE)

Heritage Trim Edition (OUTBOARD)

Heritage Edition (STERNDRIVE)

Heritage Edition (OUTBOARD)

Bimini Top

Stowable Mediterranean Cockpit Sun Shade

GT Hard Top

Hull color

Vinyl color

Stitching color

Interior wood

Teak caul color

Air Compressor - 12V w/ Storage Rack

Air Conditioning - 12V w/ Vents At Helm

Bow Docking Lights - LED

Bow Filler Cushion

Bow Thruster

CE Certification

Cover - Cockpit & Bow (Color same as canvas top)

Cover - Twin Outboards (OUTBOARD)

Fender Clips (6)

Garmin Radar with Garmin HD Dome

Garmin VHF Radio & Antenna

Ladder - Beach Boarding

Mediterranean Storable Sun Shade - Bow

Multifunction Electronics Display - 12" Screen

Ocean Shipping Cradle

Pillows - Weighted (4)

Premium Audio System

Remote Spot Light

Sirius Satellite Radio - USA & CAN Only (no subscription)

Table - Teak Cockpit

Underwater Lights - Multi-Color (2)

Macerator with Overboard Discharge

Water Ready Option - Includes Batteries

Windlass with SS Anchor and Line

Windlass with SS Anchor and Chain

Mooring cover

Seagrass flooring

Cockpit Galley w/Sink, Refrigerator & Storage

Cockpit Galley w/Sink, Refrigerator, Storage & Grill









PETREL GLOBAL SHIPS8. BOATS TRADING LLC
Business Village-Block B 3d Floor, office 309-310, 221 Al Maktoum Rd, Dubai, UAE www.petrel-global.com., tel.: +971 52 821 6411