





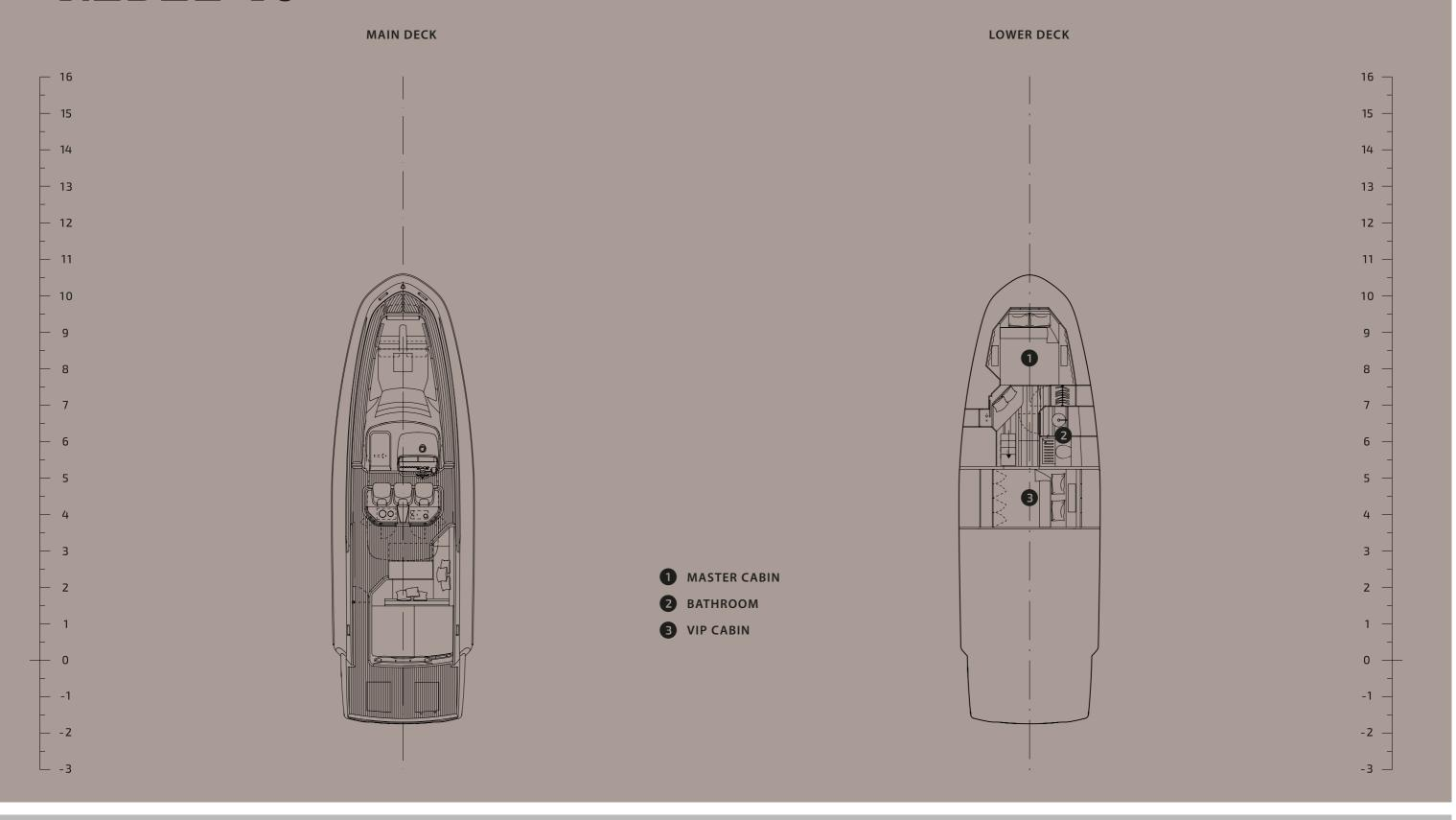








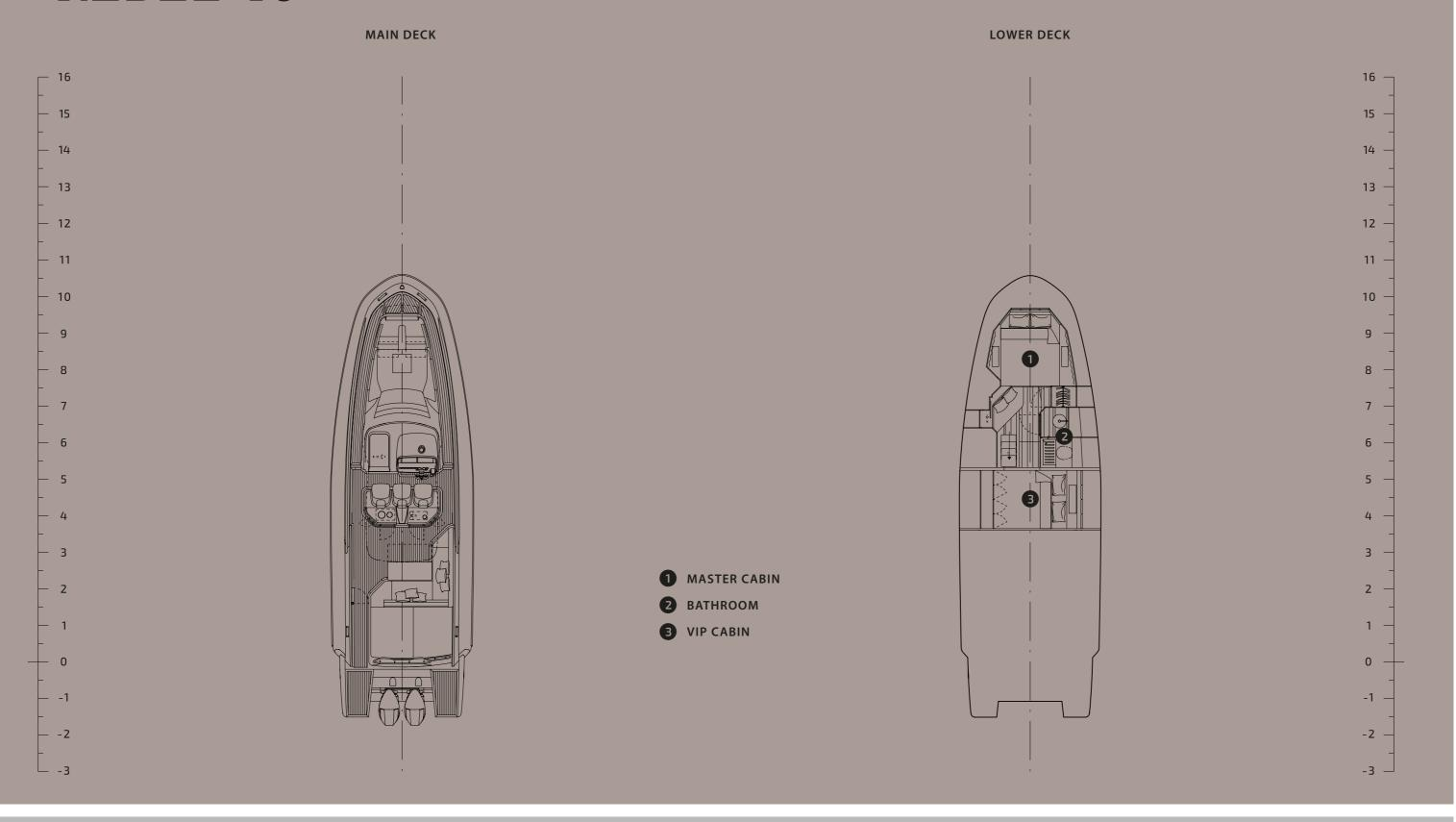
REBEL 40







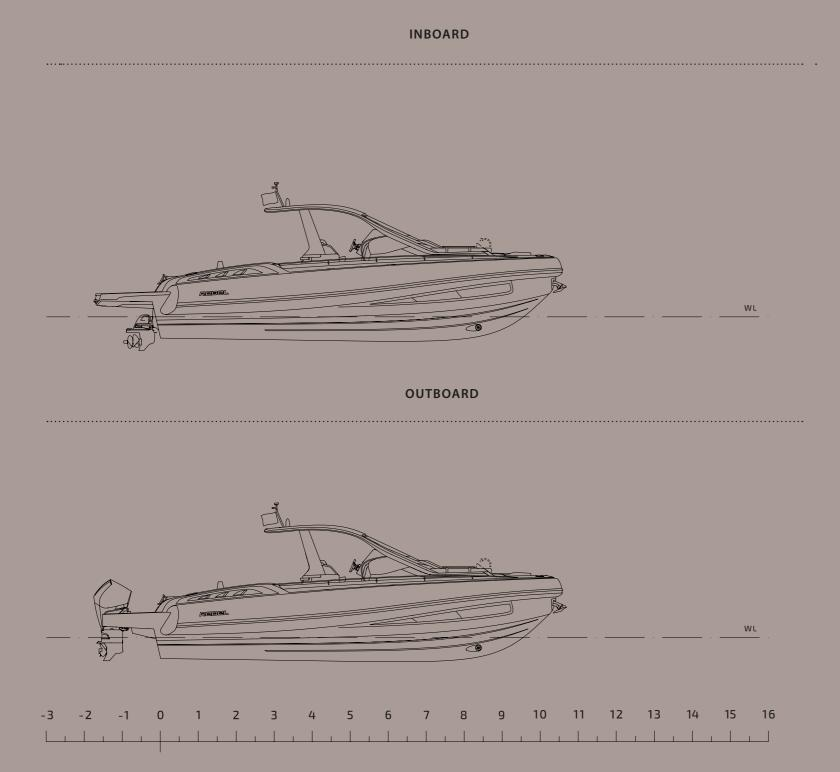
REBEL 40







REBEL 40



TECHNICAL CHARACTERISTICS	INBOARD	OUTBOARD
Overall length	12.35 m	10,81 m
EC certifying length	10,78 m	10,78 m
Max Beam	3,95 m	3,95 m
Draft to the prop	0,85 m	0,85 m
Tubes (foam filled antishock)	D share	D share
Hull type	V Hull	V Hull
Dead rise	19.2°	19.2°
Dry weight with standard engines	8.5 t	8.0 t
Fuel tank capacity	2x550 L	1x550 L
Water tank capacity	220 L	220 L
Waste tank capacity	52 L	52 L
Homologation category	CE-B	CE-B
Person capacity	16	16
Sleeping accommodation	4	4
Maximum installable power	588 kW	993 kW
Suggested engine	2xVolvo D6 380 hp Diesel	4xYamaha 425 hp XTO
Transmission	Stern Drive	Outboards
Max speed	42 kn	N.A.
Cruise speed	28/32 kn	N.A.
Consumption (speed)	80 L/h (28 Kn)	N.A.
Range at cruise speed	390 NM	N.A.
Project	Sacs Tecnorib	
Design	Christian Grande Design Wo	orks

Experience an unparalleled fusion of style, dynamism, and comfort with the Rebel 40. Rediscover your roots and embrace the sea, where dreams transform into reality.















